

Table of contents

Bosch Access Control Systems	2
Software	5
Access Management System (AMS)	5
Access control functionalities at a glance	6
Basic access control functionalities	6
Administrative functionalities	6
Advanced access control functionalities	7
System design example Access Management System	8
Software licenses	10
Mobile Access	12
Hardware	13
Proximity Readers	15
Smart Card Readers	16
Biometric Reader and enrollment reader	21
Biometric Reader	22
Credentials	26
Readers and Credentials - Compatibility matrix	28
Access Modular Controller	30
Access Modular Controller Accessories	32
Access Hardware Extensions	33
Training Resources	34

Bosch Access Control Systems

Access control is one of the most important subsystems in a security installation

Why is access control so important?

- Increasing demand for security
- Growing need to restrict access to buildings and areas
- Mechanical access systems are prone to misuse
- More flexible working time models



Access in a company






Protect secure areas





Unlock doors in case of an emergency







Financial Institutions



Healthcare



Manufacturing



Hotels



Office buildings



Energy and utilities



IT Centers



Education



Transportation

Reliable, versatile, scalable

Access Control is a key pillar of today's security. The growing need to control access to and within buildings and areas, more flexible working time models and the limitations of mechanical locks make a modern and reliable access control system indispensable. Bosch offers complete, reliable and scalable access control solutions for any medium to large sized application.

Key advantages of access control

Investing in the right technology is central to the protection of your employees, site visitors and ultimately the success of your company. While you naturally want your business premises to be as open and welcoming as possible you need to ensure maximum protection against unauthorized intruders.

Comprehensive portfolio for every application

Bosch Access Control solutions offer you a flexible system for any project.

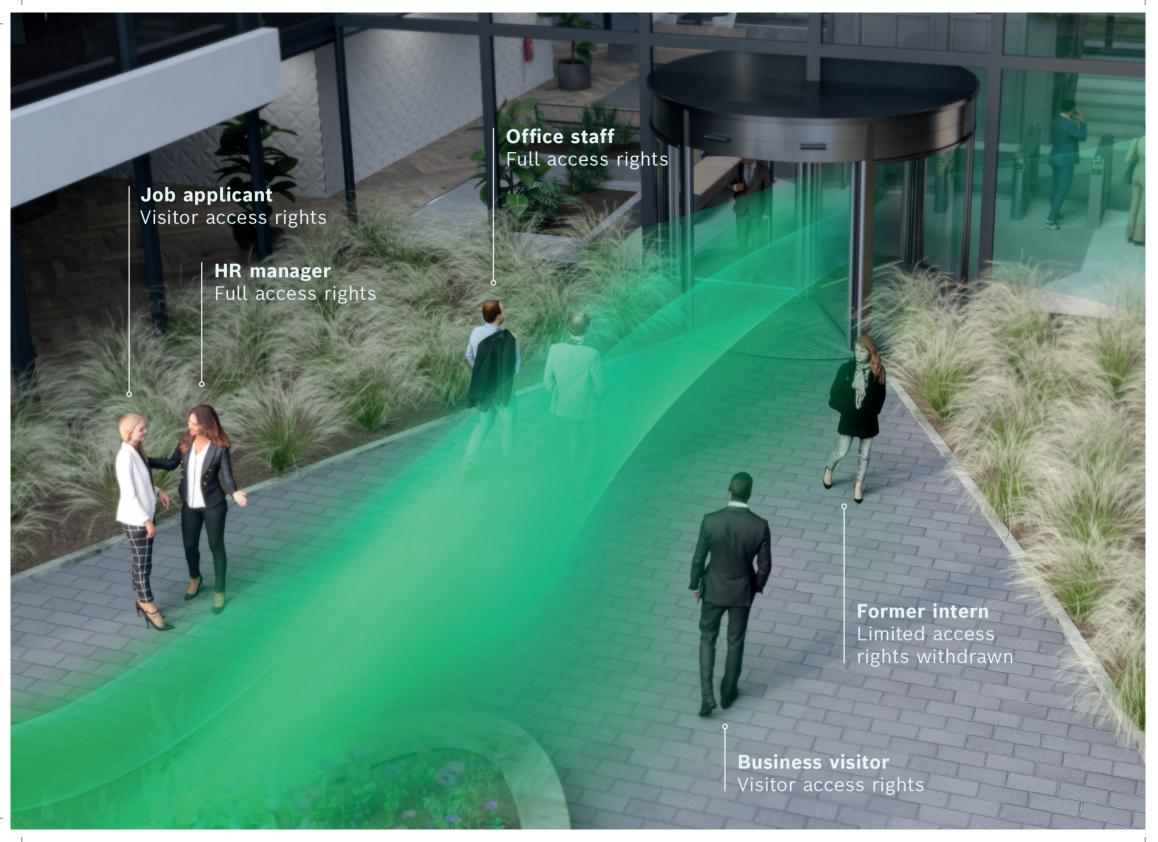
Our portfolio includes all access control components from different software options and controllers to a wide range of readers and credentials to comply with your individual needs. State of the art security features and encryption functionalities make sure your data is protected and privacy regulations are fulfilled. Thanks to the scalability of the components, the system grows according to your security needs. Our support and training team will be happy to consult you to create the system that fits your requirements.

Our Access Control software options

Our software solution for medium to large sized projects such as offices, retail stores or healthcare facilities is the Access Management System. All software solutions work with our Access Modular Controller, and can be combined with the wide range of our reader and credential portfolio.

Proven expertise in the security industry

- Vertical solutions expert
- More than 35 years of experience in access control
- Worldwide support near you



Software

Access Management System (AMS)

for medium to large sized projects

- Easy-to-use, scalable and resilient software with intuitive, modern graphical user interface (GUI)
- Integration of third-party functionalities such as time and attendance and other HR systems via API
- Integration with BVMS (10.1 or higher) and other video management systems
- Support of Open Supervised Device Protocol (OSDPv2 secure channel) for bi-directional encrypted communication between reader and controller
- Encrypted database and communication at all stages
- Suitable for office and governmental buildings, educational institutions, hospitals, etc.
- Administrates up to:
 - 200 divisions
 - 10,000 doors
 - 400,000 cardholders
 - 200 clients
- Browser-based Visitor Management offering all the benefits for enhancing the visiting process
- Easy to add Mobile Access solution to truely enhance your acces system to the next level when it comes to security and convenience



Simplicity

Efficient and user-friendly tools to configure the system and an intuitive, modern GUI for easy and convenient operation.



Maximum resilience

An additional third layer of security – Master Access Controller – between the server and the controllers ensures controller communication, even if the server fails.



Future-proof investment

AMS grows with your needs thanks to the three different license editions: you can start with Lite and switch to Plus or Professional when your security requirements grow.

Perfect solution for office buildings, hospitals and medical centers, schools, hotels and warehouses.

Access control functionalities at a glance

Basic access control functionalities

Single authentication (identification)

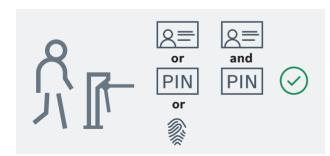
- Various identification modes are possible: card, mobile credential, pin code, biometric
- Admin user configures verification or identification mode for reader
- After authentication, reader sends information to controller and controller verifies with the server if the user is authorized to enter
- Access is granted or denied by the controller

Multi-factor authentication (verification)

- Two or more authentication features need to be provided by the user, e.g. card and PIN
- Access can only be granted if both features match



- Convenience
- Speed
- High level of security



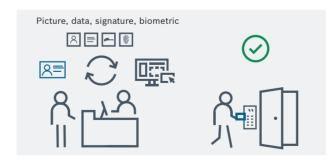
Administrative functionalities

Employee onboarding and offboarding

- One enrollment dialog to easily collect and upload all cardholder information such as data, photo, PIN codes and biometric features
- Enrollment of secured Bosch code card data from MIFARE DESFire cards supported
- Cardholders can be assigned more than one card and even threat alert cards
- For VIP cardholders, special functionalities can be configured, e.g. the right to permanently open a door or the automatic calling of an elevator when entering a building
- Web-browser based credential management allows you to manage physical and mobile credentials much more conveniently



- Efficiency
- Facilitation of compliance regulations



Visitor management

- Web browser based visitor management system
- Comprehensive and user-friendly application for receptionists
- Host view for employees to pre-register their visitors
- Self-registration option for visitors
- Scanning of ID / passport for fast upload of personal information
- Upload and signing of documents
- Flexible configuration options to adjust the system to individual requirements and legal needs
- With the Mobile Access solution comes an add on for visitor management as well allowing you to manage also mobile credentials and sending them to a visitor upfront



- Efficiency
- Improved visitor experience



Advanced access control functionalities

Anti-passback

- User 1 scans his credential and enters an accesscontrolled area
- User 2 does not have authorization to enter the premise
- User 1 hands his credential to user 2 so he can enter the access-controlled area as well
- Anti-passback ensures that re-entry is only possible if the cardholder had checked out before or a defined time period is exceeded
- User 2 is denied access

Division management

- Up to 400 divisions possible
- Multiple companies can share one system in one building
- Only information from own company as well as shared areas are shown
- Building owners buy only one access control system and implement individual settings to each of their renters
- Divisions can be adjusted and enhanced at any time

Threat level management

- High or low threat situation occurs
- Behavior of all defined doors changes with one click at the operator workstation, by pushing an emergency button or by presenting a specially configured "emergency" credential to a reader
- Safety measures are initiated within seconds by the security operator, a cardholder with an emergency credential or by anyone pushing the emergency button
- Doors can be preconfigured to behave in different modes: e.g. lockdown or permanent open mode
- Possible high threat levels: attack, fire
- Possible low threat levels: sports event, family day in a company, parents' evening in a school



- High level of security
- Prevention of misuse of cards




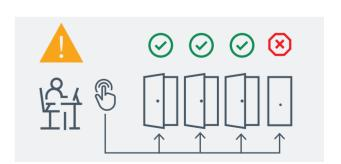
- High level of security
- Prevention of misuse of credentials



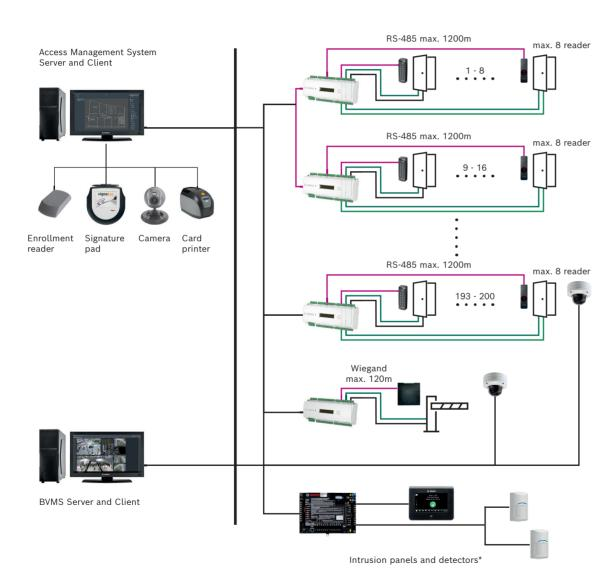
- High level of safety on site
- Fast reaction in critical situations







System design example Access Management System



^{*} Not applicable in European countries

System description / application


System size

- 150 doors
- 1,200 cardholders
- Three operators

AMS PLUS features	AMC features	Reader features
 Max. 10000 doors Max. 400,000 cardholders 5 cards per person 1,024 authorizations per MAC Graphical location map Video integration for video verification via BVMS 	 2 RS-485 buses 8 inputs 8 relays TCP/IP connection 	 Support of OSDPv2 secure channel Outdoor resistant (up to IP67) Multitechnology support (125kHz and 13.56MHz) Wiegand and RS-485 support Keypad or fingerprint for verification

Access components	Item type
Readers	ARD-AYBS6380, ARD-FPBEW2-H3, ARD-SER90-WI
Lock	4710760066
Magnetic contact	ISN-CSM35-W
REX button	4710760047
AMS Software	1 x AMS-BASE-PLUSxx**, 1 x AMS-XDRS- 128Vxx, 2 x AMS-XCLI-1Vxx
Controller	APC-AMC2-4R4CF, APC-AMC2-4WCF
Power supply	APS-PSU-60
Battery	D126
BVMS Software	MBV-BPLU-100
Cameras	NDE-8504-R
Intrusion control panel *	B8512G
Intrusion touch screen keypad *	B942
Intrusion detectors	ISC-CDL1-W15G

^{**} Version dependent



Software licenses

AMS licenses

	Lite	Plus	SMA
License Plus base	-	AMS-BPLU	AMS-SMA-PLUS
License Lite base	AMS-BLIT	-	AMS-SMA-LITE
License bunde Mobile Access Pro			AMS-SMA-BMOBPRO
License bundle Mobile Access Plus		AMS-BMOBPLU	AMS-SMA-BMOBPLU
License bundle Mobile Access Lite	AMS-BMOBLIT		AMS-SMA-BMOBLIT
License Mobile Access	AMS-FMOBLIT	AMS-FMOBPLU	AMS-SMA-FMOB
License Visitor Management	AMS-FVISLIT	AMS-FVISPLU	
License 5 Operator Client exp	-	AMS-X5CLIPLU	AMS-SMA-5CLI
License 1 Division expansion	-	AMS-XDIVPLU	AMS-SMA-1DIV
License 32 Door expansion	AMS-X32DORLIT	AMS-X32DORPLU	AMS-SMA-32DRS
License 128 Door expansion	-	AMS-X128DORPLU	AMS-SMA-128DRS
License 512 Door expansion	-	AMS-X512DORPLU	AMS-SMA-512DRS
License 100 ID Card expansion	AMS-X100CRDLIT	-	AMS-SMA-100CRD
License 1000 ID Card expansion	AMS-X1KCRDLIT	AMS-X1KCRDPLU	AMS-SMA-1KCRD
License 10000 ID Card exp	-	AMS-X10KCRDPLU	AMS-SMA-10KCRD
License 50000 ID Card exp	-	AMS-X50KCRDPLU	AMS-SMA-50KCRD
License 50 Mobile Credentials	AMS-X50MOBLIT	AMS-X50MOBPLU	AMS-SMA-X50MOB
License 100 Mobile Credentials	AMS-X100MOBLIT	AMS-X100MOBPLU	AMS-SMA-X100MOB
License 1000 Mobile Credentials	AMS-X1KMOBLIT	AMS-X1KMOBPLU	AMS-SMA-X1KMOB
License 5000 Mobile Credentials	AMS-X5KMOBLIT	AMS-X5KMOBPLU	AMS-SMA-X5KMOB
License 1 MAC expansion	-	AMS-XMACPLU	AMS-SMA-1MAC
License 1 Key Management exp	-	AMS-XKEYPLU	AMS-SMA-1KEY
License 25 Pegasys Door exp	-	AMS-X25OFFPLU	AMS-SMA-25OFF
License 25 OSO Offline Doors	-	AMS-X25OSOPLU	AMS-SMA-25OSO
License 5 SmartIntego Doors	AMS-X5SIOPLU		AMS-SMA-5SIO
License 25 SmartIntego Doors	-	-	AMS-SMA-25OND
License 1 G Series expansion	AMS-XPANLIT	AMS-XPANPLU	AMS-SMA-1PAN
License 10 G Series expansion	-	AMS-X10PANPLU	AMS-SMA-10PAN
License Multi User Manager	AMS-FMUMLIT	AMS-FMUMPLU	AMS-SMA-FMUM
License 1 MAP5000 Expansion	AMS-XMAPLIT	AMS-XMAPPLU	AMS-SMA-XMAP



Mobile Access

The smart addition to your access control solution

Mobile Access can be fully integrated into your current Bosch access control system, enhancing its capabilities and providing added benefits. With its compatibility and ease of integration, Mobile Access offers a smooth transition to a modernized access control setup. Mobile Access works together with our premium access control readers, equipped with BLE. A dedicated installation app, supporting both iOS and Android, is used to set up the system.



Easy to use, comfortable and innovative solution



Advanced security with state-of-the-art encryption




Data privacy guaranteed, biometric data on user's smartphone

How does Mobile Access work?

Mobile Access facilitates the use of the smartphone as a digital access medium to replace the classic access card or to be used as an alternative form of identification.

- You can use your smartphone instead of a physical card to request access
- You assign all mobile access rights centrally in your access solution
- You can transmit access credentials via e-mail or QR code
- You record all access events securely and centrally in your access control solution on premise



*BLE = Bluetooth Low Energy

Hardware

Access Modular Controller

- Intelligent access management controller
- Carries out independent authorization checks on access points, takes access decisions, controls closing/opening elements and registers movement events – even when offline
- Specifically designed to work with AMS
- Support of RS-485/OSDPv2 secure channel and Wiegand technology
- Offline capability
- Administrates up to:
 - 8 readers
 - 400,000 cardholders



Speed of installation

The modular concept makes system planning and stocking easy. The service display allows for quick troubleshooting and system maintenance. Thanks to the fast and reliable Ethernet host interface, cardholder updates are completed within seconds.



State of the art security

Communication between controllers and central server is secured by AES 256 bit encryption with custom keys running on DTLS protocol.



Reliability

Thanks to its offline capability and supervised battery extensions, the AMC works continuously. To avoid losing data, the event buffer memory stores up to 2 million events offline.



Future-proof investment

Modular system design ensures that the system can grow and adapt according to your needs and changes in technology.

Readers and Credentials

Bosch offers a wide range of readers and credentials, from fully featured advanced solutions to cost-effective starter systems. Most models are available with or without keypad or as biometric versions. Wiegand and RS-485 (OSDPv2 SC) support ensures that our solutions work seamlessly with your technology.

Our support team will be happy to assist you in choosing the right system.

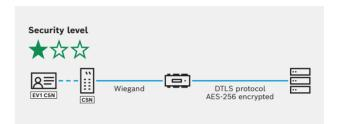
Proximity Readers

Proximity readers act as an interface between the proximity card and the access controller. The data is transferred from the card to the reader on 125 kHz frequency band.

Smart Readers

Smart readers act as an interface between the smart card and the access controller. The data is transferred from the card to the reader on 13.56 MHz frequency band. Bosch offers all customers highest security standards with their unique Bosch data elements. Our premium reader line also includes BLE modules in order to communicate with mobile phones for identification.

Readers Security Level









- Support of OSDP (up to OSDPv2 secure channel)
- Support of Bosch coded MIFARE credentials
- Secure communication via AES 256bit encryption
- Latest SQL data base support



Proximity Readers

Material description	Card Reader, HIDprox, mullion	Card Reader, HIDprox, mini mullion	Standalone device, HIDprox	Card Reader, EM, mini mullion
Commercial type number (CTN)	ARD-MINIPROX	ARD-PROX-PPL	ARD-ENTRYPROX	ARD-AYK12









Bosch controller compatibility	AMC2-4WCF, AMC2-2WCF, AEC, B/G-Series	AMC2-4WCF, AMC2-2WCF, AEC, B/G-Series	Standalone device	AMC2-4WCF, AMC2-2WCF, AEC, B/G-Series
Software compatibility	AEC, AMS	AEC, AMS	AEC, AMS	AEC, AMS
Interfaces	Wiegand	Wiegand	Wiegand	Wiegand
Supported protocol	Wiegand	Wiegand	Wiegand	Wiegand
Panel connection	Pigtail	Pigtail	Terminal strip	Pigtail
Mounting	Surface mount	Surface mount	Surface mount	Surface mount
Supported credential technology	HID Prox	HID Prox	HID Prox	EM4102
Bosch code	-	-	_	-
Power supply	5 - 16 VDC	5 - 16 VDC	10 - 16 VDC	5 - 16 VDC
Environment class	IP55	IP55	IP55	IP65
Maximum reading distance	13 cm	6 cm	6 cm	8 cm
Keypad	no	no	yes	no
Dimensions (H x W x D)	152 x 43 x 25,4 mm	79,6 x 44 x 17 mm	133 x 70 x 35 mm	80 x 40 x 13 mm

Smart Card ReadersSTid readers

- 13.56 MHz proximity readers for connecting to access controllers with Wiegand interfaces or OSDP interfaces
- Easy installation
- Pre-configured and programmed
- For In- and outdoor use (IP65) with high level of resistance to vandalism (IK08 IK10)
- Support reading CSN of ISO14443A & B
- Available with three different form factors

NOW AVAILABLE! OSDP V2 readers support reading the Bosch Coded MIFARE DESFire data

Configuration card is needed to enable the OSDP reader to read the MIFARE DESFire EV1/EV3 Bosch Code credentials (CTN for the configuration card: ARA-OSDP-ARCBC)

Wiegand - MIFARE (CSN)

Name Card reader Card reader Card reader Material description Card reader, Wiegand, mullion Card reader, Wiegand, standard Card reader, Wiegand, standard, keypad

Card reader Card reader
Card reader, OSDP, Card reader, 0

OSDP V2 - MIFARE (CSN)

Card reader, OSDP, standard

Card reader

Card reader, OSDP,

standard, keypad

Commercial type number (CTN)

ARC1R31B103B101A

ARCR31B103B101A

ARC1W33BPH5B201A

mullion

ARCW33APH5B201A

ARCW33BPH5B201A





ARCR31A103B101A









Bosch controller compatibility	AMC2-4WCF, AMC2- 2WCF	AMC2-4WCF, AMC2- 2WCF	AMC2-4WCF, AMC2- 2WCF	AMC2-4R4CF	AMC2-4R4CF	AMC2-4R4CF
Software compatibility	AMS	AMS	AMS	AMS	AMS	AMS
Interfaces	Wiegand	Wiegand	Wiegand	RS-485	RS-485	RS-485
Supported protocol	Wiegand	Wiegand	Wiegand	OSDPv2 SC	OSDPv2 SC	OSDPv2 SC
Panel connection	Plug-in/Plug-out connector	Terminal	Terminal	Plug-in/Plug-out connector	Terminal	Terminal
Mounting	Surface mount	Surface mount				
Supported standard	ISO 14443 A & B, ISO18092	ISO 14443 A & B, ISO18092				
Supported credential technology	MIFARE Classic (CSN), MIFARE DESFire EV1, EV3 (CSN)	MIFARE Classic (CSN) MIFARE DESFire EV1, EV3 (CSN)				
Bosch code	No	No	No	No	No	No
Power supply	9 – 15 VDC	7 – 28 VDC	7 – 28 VDC	9 - 15 VDC	7 – 28 VDC	7 - 28 VDC
Environment class	IP65	IP65	IP65	IP65	IP65	IP65
Vandal resistance	IK10	IK10	IK08	IK10	IK10	IK08
Maximum reading distance	6 cm	8 cm	6 cm	6 cm	8 cm	6 cm
Keypad	No	No	Yes	No	No	Yes
Dimensions (H x W x D)	111.5 x 42.2 x 22 mm	106.6 x 80 x 25.7 mm	106.6 x 80 x 25.7 mm	111.5 x 42.2 x 22 mm	106.6 x 80 x 25.7 mm	106.6 x 80 x 25.7 mm

Smart Card Readers

(Wiegand and RS-485 (OSDP V2)) - MIFARE

Name	LECTUS duo 3000C	LECTUS duo 3000 CK	LECTUS duo 3000 E	LECTUS duo 3000 EK
Material description	Card reader, MIFARE Classic	Card reader with keypad, MIFARE Classic	Card Reader, MIFARE EV1	Card reader with keypa MIFARE EV1
Commercial type number (CTN)	ercial type number (CTN) ARD-AYBS6260 ARD-AYBS6360 ARD-AYBS6280		ARD-AYBS6380	
	⊕ BOSCH	1 2 3 4 5 6 7 8 9 0 C E	⊕ BOSCH	1 2 3 4 5 6 7 8 9 0 C E
Bosch controller compatibility	AMC2-4WCF, AMC2-2WCF,	AMC2-4WCF, AMC2-2WCF,	AMC2-4WCF, AMC2-2WCF,	AMC2-4WCF, AMC2-2WC

VCF. AMC2-4R4CF, AEC AMC2-4R4CF, AEC AMC2-4R4CF, AEC AMC2-4R4CF, AEC Software compatibility AMS, AEC AMS, AEC AMS, AEC AMS, AEC Wiegand, RS-485 Interfaces Wiegand, RS-485 Wiegand, RS-485 Wiegand, RS-485 Wiegand, OSDP v2 SC Supported protocol Wiegand, OSDP v2 SC Wiegand, OSDP v2 SC Wiegand, OSDP v2 SC Panel connection Terminal strip Terminal strip Terminal strip Terminal strip Surface mount Mounting Surface mount Surface mount Surface mount Supported standard ISO 1443A ISO 1443A ISO 1443A ISO 1443A Supported credential technology ISO14443A CSN, ISO14443A CSN, ISO14443A CSN, ISO14443A CSN, MIFARE Classic MIFARE Classic MIFARE DESFire, MIFARE DESFire, MIFARE Classic, EV1 & EV3 MIFARE Classic, EV1 & EV3 Bosch code yes yes yes yes Power supply 8.5 - 16 VDC 8.5 - 16 VDC 8.5 - 16 VDC 8.5 - 16 VDC **Environment class** IP65 IP65 **IP65** IP65 Vandal resistance IK-08 IK-10 IK-08 IK-10 Maximum reading distance 3 cm 3 cm 3 cm 3 cm Keypad no yes no Dimensions (H x W x D) 137 x 44 x 27.5 mm 137 x 44 x 27.5 mm 137 x 44 x 27.5 mm 137 x 44 x 27.5 mm

- The LECTUS duo 3000 Classic line consists of a keypad and a non keypad version for MIFARE Classic and MIFARE DESFire. They come equipped with the Bosch coded MIFARE data sector and support reading the CSN of ISO14443A cards as well.
- Both reader types provide a Wiegand and RS-485/ OSDP interface, selectable easily by DIP switch.
- Three LED indicators and a beeper give clear feedback to the user during operation. The reader's logo is illuminated in the dark.

Name

Smart Card Readers

LECTUS secure

Multitech smart card readers (Wiegand) - iCLASS and Seos

LECTUS secure

LECTUS secure

LECTUS secure

LECTUS secure

Commercial type number (CTN) ARD-SIGR20-ICL ARD-SIGR20K-ICL ARD-SIGR40K-ICL ARC2-4WCF, AMC2-4WCF, AMC2-4WCF, AMC2-4WCF, AMC2-4WCF, AMC2-4WCF, AMC2-4WCF, AMC2-4WCF, AMC2-4WC		1000 IC	3000 IC	4000 IC	5000 IC	1000 SO
Bosch controller compatibility AMC2-4WCF, AMC2-2WCF AMC2-WCF AMC2-2WCF AMC2-2WCF AMC2-2WCF AMC2-2WCF AMC2-2WCF AMC2-WCF AMC2-2WCF AMC2-4WCF, AMC2-2WCF AMC2-2WCF AMC2-2WCF AMC2-2WCF AMC2-2WCF AMC2-2WCF AMC2-2WCF AMC2-4WCF, AMC2-2WCF AMC2-2WCF AMC2-2WCF AMC2-2WCF AMC2-4WCF, AMC	Material description		kp, R20, iCLASS,		kp, R40, iCLASS,	Card reader, R20, Seos, Wiegand
Bosch controller compatibility AMC2-4WCF, AMC2-2WCF AMC2	Commercial type number (CTN)	ARD-SIGR20-ICL	ARD-SIGR20K-ICL	ARD-SIGR40-ICL	ARD-SIGR40K-ICL	ARD-SIGR20-SEO
Software compatibilityAMSAMSAMSAMSAMSAMSAMSInterfacesWiegandWiegandWiegandWiegandWiegandWiegandWiegandSupported protocolWiegandWiegandWiegandWiegandWiegandWiegandPanel connectionTerminal stripTerminal stripTerminal stripTerminal stripTerminal stripTerminal stripMountingSurface mountSurface mountSurface mountSurface mountSurface mountSurface mountSupported standardISO 14443AISO 14443AISO 14443AISO 14443AISO 14443AISO 14443ASupported credential technologyICLASS, ICLASS SE, SeosICLASS, ICLASS SE, SeosICLASS, ICLASS SE, SeosICLASS, ICLASS SE, SeosSeosBosch codeNoNoNoNoNoNoPower supply12 VDC12 VDC12 VDC12 VDC12 VDC12 VDCEnvironment classIP65IP65IP65IP65IP65IP65Maximum reading distance*10 cm10 cm10 cm10 cm10 cmKeypad		(I) RODA	3 4 5 6 7 8 9 0	© ROSCO	7 8 9	(1 8000)
InterfacesWiegandWiegandWiegandWiegandWiegandWiegandSupported protocolWiegandWiegandWiegandWiegandWiegandWiegandPanel connectionTerminal stripTerminal stripTerminal stripTerminal stripTerminal stripTerminal stripMountingSurface mountSurface mountS	Bosch controller compatibility	,				AMC2-4WCF, AMC2-2WCF
Supported protocolWiegandWiegandWiegandWiegandWiegandWiegandPanel connectionTerminal stripTerminal stripTerminal stripTerminal stripTerminal stripMountingSurface mountSurface mountSurface mountSurface mountSurface mountSurface mountSurface mountSupported standardISO 14443AISO 14443AISO 14443AISO 14443AISO 14443AISO 14443ASupported credential technologyICLASS, ICLASS SE, SeosICLASS, ICLASS SE, SeosICLASS, ICLASS SE, SeosICLASS, ICLASS SE, SeosSeosBosch codeNoNoNoNoNoNoPower supply12 VDC12 VDC12 VDC12 VDC12 VDC12 VDCEnvironment classIP65IP65IP65IP65IP65IP65Maximum reading distance*10 cm10 cm10 cm10 cmKeypadnoyesnoyesno	Software compatibility	AMS	AMS	AMS	AMS	AMS
Panel connectionTerminal stripTerminal stripTerminal stripTerminal stripTerminal stripTerminal stripMountingSurface mountSurface mountSurface mountSurface mountSurface mountSurface mountSurface mountSupported standardISO 14443AISO 14443AISO 14443AISO 14443AISO 14443AISO 14443AISO 14443ASupported credential technologyICLASS, ICLASS SE, SeosICLASS, ICLASS SE, SeosICLASS, ICLASS SE, SeosICLASS, ICLASS SE, SeosSeosBosch codeNoNoNoNoNoNoPower supply12 VDC12 VDC12 VDC12 VDC12 VDCEnvironment classIP65IP65IP65IP65IP65IP65Maximum reading distance*10 cm10 cm10 cm10 cmKeypadnoyesnoyesno	Interfaces	Wiegand	Wiegand	Wiegand	Wiegand	Wiegand
MountingSurface mountSurface mountSurface mountSurface mountSurface mountSurface mountSupported standardISO 14443AISO 14443AISO 14443AISO 14443AISO 14443AISO 14443ASupported credential technologyiCLASS, iCLASS SE, SeosiCLASS, iCLASS SE, SeosiCLASS, iCLASS SE, SeosiCLASS, iCLASS SE, SeosiCLASS, iCLASS SE, SeosBosch codeNoNoNoNoNoNoPower supply12 VDC12 VDC12 VDC12 VDC12 VDCEnvironment classIP65IP65IP65IP65IP65IP65Maximum reading distance*10 cm10 cm10 cm10 cm10 cmKeypadnoyesnoyesno	Supported protocol	Wiegand	Wiegand	Wiegand	Wiegand	Wiegand
Supported standardISO 14443AISO 14443AISO 14443AISO 14443AISO 14443ASupported credential technology Supported credential technology SeosiCLASS, iCLASS SE, SeosiCLASS, iCLASS SE, SeosiCLASS, iCLASS SE, SeosiCLASS, iCLASS SE, SeosSeosBosch codeNoNoNoNoNoNoPower supply12 VDC12 VDC12 VDC12 VDC12 VDCEnvironment classIP65IP65IP65IP65IP65Maximum reading distance*10 cm10 cm10 cm10 cmKeypadnoyesnoyesno	Panel connection	Terminal strip	Terminal strip	Terminal strip	Terminal strip	Terminal strip
Supported credential technologyiCLASS, iCLASS SE, SeosiCLASS, iCLASS SE, SeosiCLASS, iCLASS SE, SeosiCLASS, iCLASS SE, SeosSeosBosch codeNoNoNoNoNoNoPower supply12 VDC12 VDC12 VDC12 VDC12 VDC12 VDCEnvironment classIP65IP65IP65IP65IP65IP65Maximum reading distance*10 cm10 cm10 cm10 cmKeypadnoyesnoyesno	Mounting	Surface mount	Surface mount	Surface mount	Surface mount	Surface mount
Bosch code No Power supply 12 VDC 12 VDC 12 VDC 12 VDC 12 VDC 12 VDC 10 Cm No	Supported standard	ISO 14443A	ISO 14443A	ISO 14443A	ISO 14443A	ISO 14443A
Power supply 12 VDC 10 VDC 1	Supported credential technology	The state of the s				Seos
Environment class IP65 IP65 <th>Bosch code</th> <th>No</th> <th>No</th> <th>No</th> <th>No</th> <th>No</th>	Bosch code	No	No	No	No	No
Maximum reading distance* 10 cm 10	Power supply	12 VDC	12 VDC	12 VDC	12 VDC	12 VDC
Keypad no yes no yes no	Environment class	IP65	IP65	IP65	IP65	IP65
	Maximum reading distance*	10 cm	10 cm	10 cm	10 cm	10 cm
Dimensions (H x W x D) 121,5 x 45 x 19,5 mm 121,5 x 45 x 21,5 mm 121,5 x 80 x 19,5 mm 121,5 x 80 x 21,5 mm 121,5 x 45	Keypad	no	yes	no	yes	no
	Dimensions (H x W x D)	121,5 x 45 x 19,5 mm	121,5 x 45 x 21,5 mm	121,5 x 80 x 19,5 mm	121,5 x 80 x 21,5 mm	121,5 x 45 x 19,5 mm

Available with four different form factors, LECTUS secure readers meet nearly all installation requirements

interfaces

■ Easy installation, plug and play

■ 13.56 MHz proximity readers

for connecting to access controller with Wiegand

■ For in- & outdoor use (IP65)

^{*} Depending on card technology

Smart Card Readers

Multitech smart readers - MIFARE and LEGIC

Name	LECTUS select	LECTUS select	LECTUS select	LECTUS select	Compact of rear panel	
Material description	Card reader with keypad, OSDP (black)	Card reader, OSDP (black)	Card reader with keypad, OSDP (white)	Card reader, OSDP (white)	mounted h	
Commercial type number (CTN)	ARD-SELECT-BOK*	ARD-SELECT-BO*	ARD-SELECT-WOK*	ARD-SELECT-WO*	They come Bosch code sector and CSN of ISC well.	
	1 2 3 4 5 6 7 8 9 C 0 E	S. BOSCH	1 2 3 4 5 6 7 8 9 C 0 E	⊕ BoscH	 Easy instal Flush-moun flush-moun Surface-mound Authorized the surface of the surface of	
Bosch controller compatibility	APC-AMC2-4R4CF	APC-AMC2-4R4CF	APC-AMC2-4R4CF	APC-AMC2-4R4CF	device	
Software compatibility	AMS	AMS	AMS	AMS	■ Sabotage r	
Interfaces	RS-485	RS-485	RS-485	RS-485		
Supported protocol	OSDPv2 SC	OSDPv2 SC	OSDPv2 SC	OSDPv2 SC	When using that carry i	
Panel connection	Terminal strip	Terminal strip	Terminal strip		(e.g. MIFAF	
Mounting	Flush mount / Surface mount (use optional mount panel) **	Surface mount	Surface mount	Surface mount	check with the best pe	
Supported standard	ISO 14443A, ISO 15693, ISO 14443B	ISO 14443A, ISO 15693, ISO 14443B	ISO 14443A, ISO 15693, ISO 14443B	ISO 14443A, ISO 15693, ISO 14443B	installation	
Supported credential technology	MIFARE DESFire EV1 & EV3, LEGIC advant	MIFARE DESFire EV1 & EV3, LEGIC advant	MIFARE DESFire EV1 & EV3, LEGIC advant	MIFARE DESFire EV1 & EV3, LEGIC advant		
Bosch code	yes	yes	yes	yes		
Power supply	8 - 30 VDC	8 - 30 VDC	8 – 30 VDC	8 - 30 VDC		

IP54

no

7.6 cm

88 x 99 x 27 mm

- design, front cover, l and surfacehousing made of
- ne equipped with the ded MIFARE data d support reading the SO14443A cards as
- allation
- unt: on standard unting box Ø 60 mm
- nount: directly on the ole entry options from elow and behind the
- monitoring
- ng smart cards multiple applets ARE & Legic), please th your integrator for performance of the

IP54

yes

7.6 cm

88 x 99 x 27 mm

IP54

yes

7.6 cm

88 x 99 x 27 mm

IP54

no

7.6 cm

88 x 99 x 27 mm

Environment class

Keypad

Maximum reading distance

Dimensions (H x W x D)

^{*} Check regional availability with your local sales contact

^{**} Surface-mount: directly on the wall - cable entry options from above, below and behind the device. Use optional mount panel. For the black model CTN: ARA-SELECT-SWA. For the white model CTN: ARA-SELECT-WWA.

Smart Card Readers

Multitech smart readers - MIFARE and LEGIC - Mobile Access ready



Nama	LECTUS select	L FCTUS calcat	LECTUS select	LECTUS and and
Name		LECTUS select		LECTUS select
Material description	Card reader with keypad, OSDP, BLE (black)	Card reader, OSDP, BLE (black)	Card reader with keypad, OSDP, BLE (white)	Card reader, OSDP, BLE (white)
Commercial type number (CTN)	ARD-SELECT-BOKM*	ARD-SELECT-BOM*	ARD-SELECT-WOKM*	ARD-SELECT-WOM*
	1 2 3 4 5 6 7 8 9 C 0 E	О возен	1 2 3 4 5 6 7 8 9 C 0 E	⊕ BOSCH

					1
Bosch controller compatibility	APC-AMC2-4R4CF	APC-AMC2-4R4CF	APC-AMC2-4R4CF	APC-AMC2-4R4CF	
Software compatibility	AMS	AMS	AMS	AMS	
Interfaces	RS-485	RS-485	RS-485	RS-485	
Supported protocol	OSDPv2 SC	OSDPv2 SC	OSDPv2 SC	OSDPv2 SC	
Panel connection	Terminal strip	Terminal strip	Terminal strip	Terminal strip	
Mounting	Flush mount / Surface mount (use optional mount panel) **	Surface mount	Surface mount	Surface mount	
Supported standard	ISO 14443A, ISO 15693, ISO 14443B	ISO 14443A, ISO 15693, ISO 14443B	ISO 14443A, ISO 15693, ISO 14443B	ISO 14443A, ISO 15693, ISO 14443B	
Supported credential technology	MIFARE DESFire EV1 & EV3, LEGIC advant, Mobile Credential	MIFARE DESFire EV1 & EV3, LEGIC advant, Mobile Credential	MIFARE DESFire EV1 & EV3 LEGIC advant, Mobile Credential	MIFARE DESFire EV1 & EV3, LEGIC advant, Mobile Credential	
Bosch code	yes	yes	yes	yes	
Power supply	8 – 30 VDC	8 – 30 VDC	8 – 30 VDC	8 – 30 VDC	1
Environment class	IP54	IP54	IP54	IP54	
Maximum reading distance	7.6 cm	7.6 cm	7.6 cm	7.6 cm	
Keypad	yes	no	yes	no	
Dimensions (H x W x D)	88 x 99 x 27 mm	88 x 99 x 27 mm	88 x 99 x 27 mm	88 x 99 x 27 mm	
Wireless technology standard	BLUETOOTH®	BLUETOOTH®	BLUETOOTH®	BLUETOOTH®	

- Compact design, front cover, rear panel and surfacemounted housing made of plastic
- Readers are equipped with Bluetooth(R) Low Energy module and allows to use physical as well as virtual cards
- They come equipped with the Bosch coded MIFARE data sector and support reading the CSN of ISO14443A cards as well.
- Seamless access by using a mobile phone for authentification in front of the LECTUS select reader can be enabled with Mobile Access.
- Easy installation
- Flush-mount: on standard flush-mounting box Ø 60 mm
- Surface-mount: directly on the wall - cable entry options from above, below and behind the device
- Sabotage monitoring
- When using smart cards that carry multiple applets (e.g. MIFARE & Legic), please check with your integrator for the best performance of the installation

^{*} Check regional availability with your local sales contact

^{**} Surface-mount: directly on the wall - cable entry options from above, below and behind the device. Use optional mount panel. For the black model CTN: ARA-SELECT-SWA. For the white model CTN: ARA-SELECT-WWA.

Biometric Reader and Enrollment Reader Fingerprint reader and Lectus enroll 5000

Name	Fingerprint reader	Lectus enroll 5000	
Material description	Fingerprint-card reader, OSDP, multiCLASS	USB enrollment reader, MIFARE EV1	
Commercial type number (CTN)	ARD-FPBEW2-H3	ARD-EDMCV002-USB	





Bosch controller compatibility	AMC2-4WCF, AMC2-2WCF, AMC2-4R4CF, AEC	n.a.	
Software compatibility	AMS, AEC	AMS	
Interfaces	Wiegand, RS-485	n.a.	
Supported protocol	Wiegand, OSDPv2 SC	n.a.	
Panel connection	Terminal strip, RJ45 (PoE)	USB	
Mounting	Surface mount	Surface mount	
Supported standard	ISO 14443A	ISO 14443A	
Supported credential technology	EM, HID Prox, MIFARE Classic, MIFARE DESFire EV1, HID-Corporate-1000, iCLASS, iCLASS SE, Seos	MIFARE classic, DESFire EV1	
Bosch code	yes	yes	
Power supply	12 VDC or PoE	Powered by USB	
Environment class	IP67	IP40 (indoor)	
Maximum reading distance	13 – 127 mm	n.a.	
Keypad	no	no	
Dimensions (H x W x D)	172 x 50 x 43 mm	112 x 54 x 27 mm	



Biometric ReaderIDEMIA SIGMA Lite

Name	IDEMIA SIGMA Lite	IDEMIA SIGMA Lite	IDEMIA SIGMA Lite	IDEMIA SIGMA Lite
Material description	Fingerprint reader, LED indicator	Fingerprint-card reader, iClass, LED indicator	Fingerprint-card reader, Prox, LED indicator	Fingerprint-card reader, Multi, LED indicator
Commercial type number (CTN)	293678615	293678628	293673665	293678636









Bosch controller compatibility	AMC2-4WCF, AMC2-2WCF, AMC2- 4R4CF	AMC2-4WCF, AMC2-2WCF, AMC2- 4R4CF	AMC2-4WCF, AMC2-2WCF, AMC2- 4R4CF	AMC2-4WCF, AMC2-2WCF, AMC2- 4R4CF
Software compatibility	AMS	AMS	AMS	AMS
Interfaces	Wiegand, RS-485	Wiegand, RS-485	Wiegand, RS-485	Wiegand, RS-485
Supported protocol	Wiegand, OSDPv2 SC	Wiegand, OSDPv2 SC	Wiegand, OSDPv2 SC	Wiegand, OSDPv2 SC
Panel connection	Pigtail	Pigtail	Pigtail	Pigtail
Mounting	Surface mount	Surface mount	Surface mount	Surface mount
Supported standard	-	ISO 15693	-	ISO 14443A
Supported credential technology	-	HID iClass, iClass SE, Seos	HID Prox	MIFARE Classic, MIFARE DESFire
Bosch code	-	-	-	-
Power supply	12 - 24 VDC or PoE	12 - 24 VDC or PoE	12 - 24 VDC or PoE	12 - 24 VDC or PoE
Environment class	IP65	IP65	IP65	IP65
Keypad	no	no	no	no
Dimensions (H x W x D)	156 x 68 x 62 mm	156 x 68 x 62 mm	156 x 68 x 62 mm	156 x 68 x 62 mm

Biometric ReaderIDEMIA SIGMA Lite+

Name	IDEMIA SIGMA Lite+	IDEMIA SIGMA Lite+	IDEMIA SIGMA Lite+		
Material description	Fingerprint-card reader, iClass, touchscreen	Fingerprint-card reader, Prox, touchscreen	Fingerprint-card reader, Multi, touchscreen		
Commercial type number (CTN)	293673644	293678678	293678660		







Bosch controller compatibility	AMC2-4WCF, AMC2-2WCF, AMC2-4R4CF	AMC2-4WCF, AMC2-2WCF, AMC2-4R4CF	AMC2-4WCF, AMC2-2WCF, AMC2-4R4CF
Software compatibility	AMS	AMS	AMS
Interfaces	Wiegand, RS-485	Wiegand, RS-485	Wiegand, RS-485
Supported protocol	Wiegand, OSDPv2 SC	Wiegand, OSDPv2 SC	Wiegand, OSDPv2 SC
Panel connection	Pigtail	Pigtail	Pigtail
Mounting	Surface mount	Surface mount	Surface mount
Supported standard	ISO 15693	-	ISO 14443A
Supported credential technology	HID iClass, iClass SE, Seos	HID Prox	MIFARE Classic, MIFARE DESFire
Bosch code	-	-	-
Power supply	12 - 24 VDC or PoE	12 - 24 VDC or PoE	12 - 24 VDC or PoE
Environment class	IP65	IP65	IP65
Keypad	yes	yes	yes
Dimensions (H x W x D)	156 x 68 x 62 mm	156 x 68 x 62 mm	156 x 68 x 62 mm



Biometric Reader

IDEMIA MorphoWave Compact and IDEMIA VisionPass

Name	IDEMIA MorphoWave Compact	IDEMIA VisionPass		
Material description	Contactless 3D fingerprint-card reader, MDPI	Facial recognition card reader, MDPI		
Commercial type number (CTN)	293722319	293744604		





Bosch controller compatibility	AMC2-4WCF, AMC2-2WCF, AMC2- 4R4CF	AMC2-4WCF, AMC2-2WCF, AMC2- 4R4CF		
Software compatibility	AMS	AMS		
Interfaces	Wiegand, RS-485	Wiegand, RS-485		
Supported protocol	Wiegand, OSDPv2 SC	Wiegand, OSDPv2 SC		
Panel connection	Pigtail	Pigtail		
Mounting	Surface mount or pedestal mount (optional)	Surface mount		
Supported standard	ISO 14443A (MiFare) and ISO 15693 (iClass and Seos)	ISO 14443A (MiFare) and ISO 15693 (iClass and Seos)		
Supported credential technology	HID iClass, iClass SE, Seos HID Prox MIFARE DESFire	HID iClass, iClass SE, Seos HID Prox MIFARE DESFire		
Bosch code	-	-		
Power supply	12 - 24 VDC or PoE+	12 - 24 VDC		
Environment class	IP65	IP65		
Keypad	yes	yes		
Dimensions (H x W x D)	250 x 152 x 216 mm	156 x 68 x 62 mm		

Credentials

MIFARE DESFire, MIFARE Classic

Material description Card, MIFARE EV1, **Keyfob MIFARE EV1 MIFARE Classic Card Imprinted** Contactless MIFARE ID Keyfob 1 **Bosch coded** Card Number/ Bosch coded Commercial type number (CTN) ACD-EV1-ISO ACT-EV1TRF-SA1 ACD-MFC-ISO ACT-MFCTRF-SA1 **Description** MIFARE DESFire EV1 ID card with MIFARE DESFire EV1 ID keyfob MIFARE Classic ID card with MIFARE Classic ID keyfob with 8 kByte data storage, 2 application with 8 kByte data storage, 1 kByte data storage, 2 application 1 kByte data storage, 2 application areas, one of which can be 2 application areas, one of areas, one of which can be areas, one of which can be customized. which can be customized. customized customized ■ PVC plastic card Credit card size ■ Imprinted card number ■ MIFARE Classic chip or

application can be customized.

Material description	Card, MIFARE EV3, Bosch coded	Keyfob, MIFARE EV3, Bosch coded
Commercial type number (CTN)	ACD-EV3-ISO	ACT-EV3TRF-SA1
	⊕носси 5003 1000100 Ж	000
Description	MIFARE DESFire EV3 ID card with 8 kByte data storage, one	MIFARE DESFire EV3 ID keyfob with 8 kByte data storage, one

application can be customized.

MIFARE DESFire and MIFARE Classic are all Bosch coded and compatible with the complete Bosch reader portfolio. Further credentials can be found in your local online product catalogue (link: https://www.boschsecurity.com/xc/en/product-catalog/).

Credentials

iCLASS & Seos credentials

Material description	iCLASS 26 bit Card with printed Bosch Logo	iCLASS 37 bit card with printed Bosch Logo	iCLASS 26bit Keyfob	iCLASS 37bit Keyfob
Commercial type number (CTN)	ACD-ICL2K-2AR	ACD-ICL2K-16AR	ACT-ICL256-2AR	ACA-ICL256-2AR
	SECLECIAN STEMS ACTIVITISED O MINO.	****	* 00002	iCLASS TAG
Description	A 13.56 MHz contactless smart card programmed to Wiegand 26-bit format. It has two 1 Kb application areas (256 Byte capacity).	A 13.56 MHz contactless smart card programmed to Wiegand 37-bit format. It has two 1 Kb application areas (256 Byte capacity).	 Plastic Tag, PVC Dimensions: 34 x 31 x 4.4 mm Fastening Slot iCLASS chip 	A contactless adhesive tag with smart card technology programmed to Wiegand 37-bit format. It operates at 13.56 MHz. It is 16K (2K Byte) with 16 application areas.
Material description	Card, Seos, 8K, 26 bit	Keyfob, Seos, 8K, 26 bit	Card, Seos, 8K, 37 bit	Keyfob, Seos, 8K, 37 bit
Commercial type number (CTN)	ACD-SEO8K26-50	ACT-SEO8K26-10	ACD-SEO8K37-50	ACT-SE08K37-10
	INTEREST ASSESSMENT ASSESSMENT OF THE PROPERTY	× 00002	PERSONAL PROPERTY OF THE PROPE	× 00002
Description	A 13.56 MHz contactless smart card programmed to Wiegand 26-bit format in 8 kByte capacity.	A 13.56 MHz contactless Keyfob programmed to Wiegand 26-bit format in 8 kByte capacity.	A 13.56 MHz contactless smart card programmed to Wiegand 37-bit format in 8 kByte capacity.	A 13.56 MHz contactless Keyfob programmed to Wiegand 37-bit format in 8 kByte capacity.

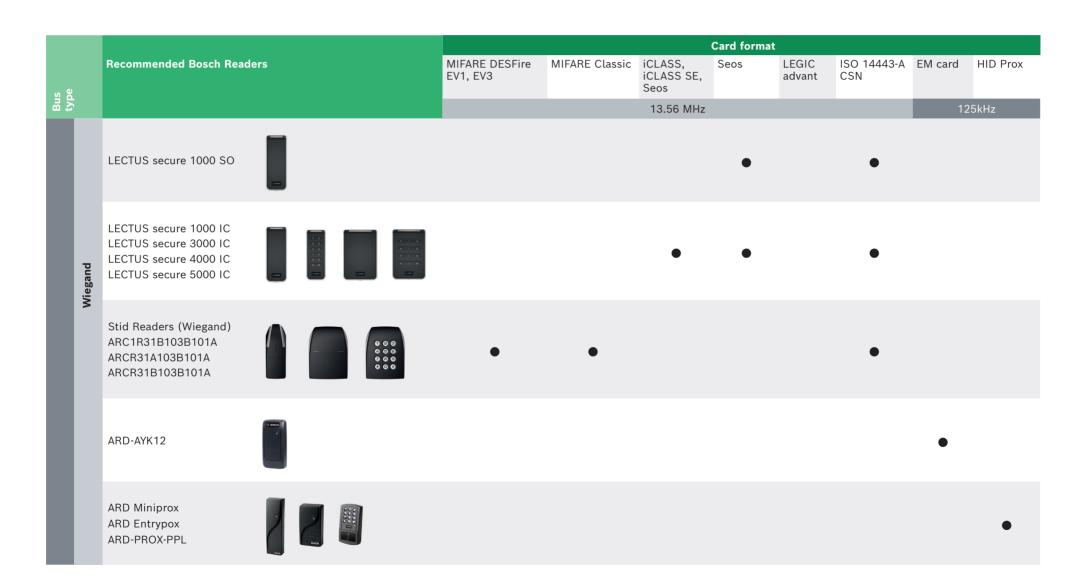
Readers and credentials Compatibility matrix

							Card format				
<u> </u>	type	Recommended Bosch Reade	ers	MIFARE DESFire EV1, EV3 (Bosch code)	MIFARE Classic (Bosch code)	iCLASS, iCLASS SE, Seos	Seos	LEGIC advant	ISO 14443-A CSN	EM card	HID Prox
B	₹					13.56 MHz				12	5kHz
		LECTUS select		•	•*			•**	•*		
BS-485		Stid Readers (OSDP) ARC1W33BPH5B201A ARCW33APHB201A ARCW33BPHB201A		•					•		
ı	Г	LECTUS duo 3000 C LECTUS duo 3000 CK			•				•		
ı	Wiegand	LECTUS duo 3000 E LECTUS duo 3000 EK		•	•				•		
	Wie	ARD-FPBEW2-H3	(5)	•	•	•			•	•	•

^{*} Special configuration is needed

^{**} Special configuration needed for LEGIC prime

Readers and credentials Compatibility matrix



Access Modular Controller

AMC Controllers

Material description	Door controller Wiegand, 2 readers	Door controller Wiegand, 4-8 readers	Door controller RS-485, 8 readers
Commercial type number (CTN)	APC-AMC2-2WCF	APC-AMC2-4WCF	APC-AMC2-4R4CF
	⊕ BOSCH • De 10 V	BOSCH Dog 10: 4	BOSCH Do 10: 4
Input voltage	10 - 30 VDC	10 - 30 VDC	10 - 30 VDC
Output voltage	12 VDC	12 VDC	10 - 30 VDC
Number of connectable readers	2	4	8
Number of Inputs	4	8	8
Number of Outputs	4	8	8
Display	yes	yes	yes
Amount of cardholders	400.000	400.000	400.000
Reader Interface	Wiegand	Wiegand	RS-485
Max reader cable length	110m per reader port	110m per reader port	1200m per Bus
Reader operating voltage	12V DC	12V DC	10-30V DC
Reader monitoring	no	no	yes
Number of wires per reader	6 + shield	6 + shield	4 + shield
Number of connectable reader extensions	1	1	-
Number of connectable I/O extensions	3	3	3
Mounting	Standard DIN rail	Standard DIN rail	Standard DIN rail
Reader protocol support	Wiegand	Wiegand	OSDP, LBUS, MICOS, BG900
Standards	CE, UL	CE, UL	CE, UL, VDS
Dimensions (H x W x D)	90 x 232 x 63 mm	90 x 232 x 63 mm	90 x 232 x 63 mm

Access Modular Controller AMC I/O Extension Boards

Material description	Wiegand extension board for 4 readers	I/O extension board with 8-input & 8-output	I/O extension board with 16-input & 16-output	l extension board with 16-input
Commercial type number (CTN)	API-AMC2-4WE	API-AMC2-8IOE	API-AMC2-16IOE	API-AMC2-16IE
	Ф возсн	Ө возсн	© BOOCH	BOSCH
Input voltage	10 - 30 VDC	10 - 30 VDC	10 - 30 VDC	10 - 30 VDC
Output voltage to reader	12 VDC	n/a	n/a	n/a
Number of connetcable readers	4	-	-	-
Number of Inputs	8	8	16	16
Number of Outputs	8	8	16	
Mounting	Standard DIN rail	Standard DIN rail	Standard DIN rail	Standard DIN rail
Display	no	no	no	no
Dimensions (H x W x D)	90 x 232 x 46 mm	90 x 232 x 46 mm	90 x 232 x 46 mm	90 x 232 x 46 mm

Access Modular Controller Accessories

Enclosures

Material description	Enclosure with 1 DIN rail	Enclosure with 2 DIN rails	Enclosure with power supply & DIN rail
Commercial type number (CTN)	AEC-AMC2-UL01	AEC-AMC2-UL02	AEC-AMC2-ENC3
Information	 Steel enclosure with status LED and preassembled cables 1 DIN rail system for easy mounting of AMC2 or AMC2 extension board, power supply and battery 	 Steel enclosure with status LED and preassembled cables 2 DIN rail system for easy mounting of AMC2 or extension board, power supply and battery 	 Steel enclosure with preassembled cabling This enclosure can be used for securely mounting and housing AEC and AMC2 and a power supply

Mounting Plate, Power supply

Material description	Mounting plate for 2 or 4 DIN rails	Power Supply Unit
Commercial type number (CTN)	AEC-PANEL19-UPS/AEC-PANEL19-4DR	APS-PSU-60
		⊕ BOSCH
Information	 4 rack units/88 horizontal pitches Up to four rails for AMC devices Battery bracket Screw socket for PBC-60 Cable kits to connect the power supply 	 Power supply unit with integrated battery charging device Support of 12 V/7 Ah, 12 V/14 Ah and 24 V/7 Ah batteries

Access Hardware Extensions

Request-to-Exit

Commercial type	number (CTN)	DS150i	DS151i	DS160	DS161
Overview	Application type	Small to large commercial			
	Application risk level	Low to moderate risk	Low to moderate risk	Moderate to high risk	Moderate to high risk
	Environment	Standard	Standard	Standard	Standard
Specifications	Coverage/range	2.4 x 3 m			
	Mounting height	2.1 to 3 m	2.1 to 3 m	2.3 to 4.6 m	2.3 to 4.6 m
	Operating temperature	-29° to 49° C			
	Operating voltage	12 VAC or VDC; 24 VAC or VDC	12 VAC or VDC; 24 VAC or VDC	12 VAC or VDC; 30 VAC or VDC	12 VAC or VDC; 30 VAC or VDC
	Current draw (typical)	26 mA nominal	26 mA nominal	8 mA nominal	8 mA nominal
Features	Door monitor with sounder	-	-		1
	Keycard reader input	_	_		
	Sequential logic input	-	_	•	
	Relay fail-safe/fail-secure		•		
	Relay settable select			•	
	Relay latch time adjustment	0.25 to 60 seconds	0.25 to 60 seconds	0.5 to 64 seconds	0.5 to 64 seconds
	Pattern masking			•	
	Alarm output/memory	-/■	-/■	-/ ■	-/∎
	Tamper	-	-		1
	Pointable optics	Vertical adjustment	Vertical adjustment	Vertical adjustment	Vertical adjustment
	Switchable relay mode				1
	Switchable timer reset mode		•		•
	Adjustable sounder volume	-	-		1
	PIR sensitivity adjustment				
	Enable/disable LED	-	-		
	Flexible mounting height				
Certifications		UL, CE	UL, CE	UL, CE	UL, CE

[■] Available – Not available

^{*} Check regional availability with your local sales contact

Training Resources



Get to know our products in detail with the various trainings we offer:

Web-based Trainings

The Web-based trainings offer you highest flexibility. They allow you to start and pause the training at any time, so you can continue your day in the way which is most convenient for you.

Virtual Classroom

Our webinars offer you a highly concentrated learning process – fast, informative and efficient. Additionally, you have a trainer that can answer your questions and all you need is internet access and a headset!

Classroom

The Bosch Security and Safety Academy offers you classroom trainings in dedicated training centers that are equipped with products and systems.

How-to videos

Watch the How-to videos on YouTube to learn step by step how to install, configure and setup our access control software.



Learn more at: boschsecurity.com/training





Let them in and keep them out.

Expert service & support

We can support your business with application advice and specialized technical support. Our international network of integration and product experts is available for all your questions and challenges. For instance, when you need advice on integrating different systems, what components you should consider and what is the most cost-effective solution for your project.

If you would like to find out more, or want to know how we can help you with your access control needs, please do not hesitate to contact us via **sales.ai@bosch.com** or check our website **boschsecurity.com/access**



Bosch Security and Safety Systems

© Bosch Security Systems 2024 Modifications reserved

Invented for life